

Revolutionizing Waste Management: AI and IoT-Powered Smart Trash Bins

Lakshmi Namratha Vempaty

ABSTRACT

Effective waste management is essential for sustainable urban development. Smart waste segregation bins, equipped with Artificial Intelligence (AI) and Internet of Things (IoT) technologies, have emerged as a promising solution to enhance waste collection and recycling processes. This paper explores the design, development, and potential impact of such smart bins. By analyzing existing literature, we evaluate the current state of the technology, discuss its benefits, and highlight key challenges. Additionally, we present insights into the practical implementation of AI and IoT in waste management systems.

1.1

Keywords: Smart waste bins, Waste management, AI (Artificial Intelligence), IoT (Internet of Things), Recycling, Sustainable urban development, Environmental impact, Waste sorting, Collection optimization, Route planning, Smart sensors, Data-driven decision-making, Urban sustainability, Resource optimization, Waste recycling, Municipal waste, Smart technology, Waste segregation, Environmental monitoring, Smart cities

Copyright © 2016 International Journal for Modern Trends in Science and Technology All rights reserved.

I. INTRODUCTION

Waste management is a critical aspect of urban sustainability, and with the increasing volume of waste generated in cities worldwide, there is a pressing need for innovative solutions. Traditional waste collection and disposal systems often fall short in terms of efficiency, resource optimization, and environmental impact. This is where AI and IoT technologies come into play, offering a revolutionary approach to waste management.

In recent years, smart waste segregation bins, powered by AI and IoT, have gained significant attention and promise to address some of the challenges in waste management. These bins are not merely receptacles for discarded items; they are intelligent devices that can identify, sort, and communicate data to optimize waste collection and recycling processes.

Literature Review: The concept of smart waste segregation bins has garnered interest from both researchers and industry leaders, leading to a growing body of literature. This review focuses on key findings and trends in this area.

- 1. **Enhanced Sorting Capabilities:** Smart bins are equipped with sensors, cameras, and AI algorithms that can accurately identify and sort recyclable materials from non-recyclables. This feature not only streamlines the collection process but also improves the overall recycling rate.
- 2. **Optimized Collection Routes:** AI algorithms process real-time data from smart bins, allowing waste management authorities to optimize collection routes, reduce fuel consumption, and minimize the carbon footprint of waste collection vehicles.
- 3. **Reduced Overflow and Litter:** Smart bins can detect when they are approaching full capacity, alerting collection teams to empty them before they overflow. This proactive approach helps maintain cleaner streets and public spaces.
- 4. **Community Engagement:** Some smart bins incorporate interactive interfaces to encourage citizen participation in waste segregation. Users can receive feedback on their waste disposal habits, promoting a sense of responsibility.
- 5. **Data-Driven Decision-Making:** The data collected from smart bins can be invaluable for municipal authorities and waste management

companies. It enables data-driven decision-making, leading to better resource allocation, improved services, and reduced operational costs.

Despite these promising advantages, there are challenges to address, including cost, privacy concerns, and potential technical issues. Implementing a comprehensive system of smart bins also requires significant investment and planning. However, the potential long-term benefits in terms of cost savings, environmental impact, and overall urban quality make the investment worthwhile.

As we move forward, the integration of AI and IoT in waste management is a fascinating field with the potential to transform how we handle waste in urban areas. This paper aims to explore the state of the art, challenges, and the practical implementation of smart waste segregation bins, providing valuable insights for future research and development in this area.

Current Scenario in the society

The waste is commonly disposed by dumping (on land or into water bodies), thermal treatment or long-term storage in a secured facility. Valuable resources in the form of matter and energy are lost during waste disposal. Among the waste, glass, plastic, paper, cardboard etc., can all be recycled and can be utilized in a proper way. So, recycling of waste is necessary.

Motivation

For recycling, segregation of waste plays an important role. For the segregation of waste, different types of bins (red, blue, grey, green, etc.,) are placed but at very few places (literally very few). There is a problem in this too. People often get confused with the coloration of the dustbin as in which type of waste belongs to which color bin. So, most of the times segregation of waste is done manually, which means that a person must separate out different types of waste from the dustbins with his/her own hands which is an obnoxious task and is disrespect to their human dignity. So the goal is to create a small prototype which automates the waste segregation process.

Scope of the project

The types of wastes we looked into are classified into five broad categories and they are:

- 1.Metallic Waste
- 2. Transparent Recyclable Plastic Waste
- 3.Glass Waste
- 4.Dry Waste
- 5.Wet Waste
- 5. Sensors used and their details.

To automate the waste segregation, we have used four sensors, and they are:

1. Raindrop Sensor: This sensor is used to detect if an object is wet or not. Figure 2c represents the circuit image of this sensor.

2. Light Sensor: This sensor is used to detect the transparency of the object. We used a source of light which directly falls on this sensor which indicates "Very bright" state. The different outputs that the sensor gives is \Dim", \Light", \Bright", \Very Bright" indicates the level of transparency of the object. Figure 2b represents the circuit image of this sensor.

3. Inductive Sensor: This sensor is used to detect if the object is a metal. The outputs it gives is \Metal" and \Not a metal". Figure 2a represents the circuit image of this sensor.

4. Weight Sensor: This sensor is used to weigh the object. Using the output of this sensor we can nd out if a given object is heavy or not. Figure 2d rep-resents the circuit image of this sensor.





(b) Circuit Image of Light

(a) Circuit image of Inductive Sensor





(d) Circuit Image of Weight (c) Circuit Image of Raindrop Sensor Sensor

Figure 2: Circuit Images of Sensors

Images of sensors gives an idea of how they look whereas circuit images of sensors give an idea of

how we have built the circuit using Arduino and the sensors.

6. Procedure

By combining the results of the above mentioned four sensors we can identify the category of waste. Below shown ow chart image explains the logic behind our categorization.

So from the ow chart below we can observe that, first the prototype built will check if the given object is metal or not, if it is a metal then the object is categorized as "Metallic Waste" and if it is not then it will check if the object is wet or not and if the object is wet then it will be categorized as "Wet Waste" and if it is not wet then it will be checked for transparency and if the object is not transparent then it will be categorized as "Dry Waste" or if it is transparent and it is of light weight then it will be classified as "Transparent Recyclable Plastic Waste" and if it is transparent and heavy then it will be classified as "Glass Waste". This is how the decisions are made. Figure 3 indicates the ow chart of the model. From Figure 4a we can observe the blueprint of the prototype we have built. In that, the green LED indicates that the bin is ready to take waste and red LED light indicates that the bin is in processing state, and we need to wait until

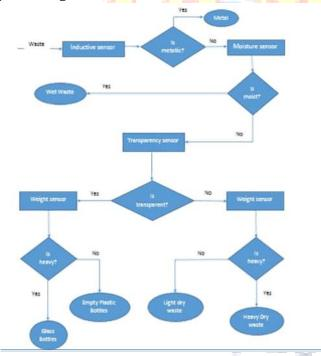
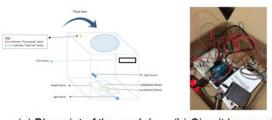


Figure 3: Flow chart

LED turns green. The LCD Display is used to display the type of waste that is placed. We can also observe the placement of the sensors in the prototype built. Also, from Figure 4b we can observe the circuit image of all the sensors after clubbing them.




(a) Blueprint of the model (b) Circuit Image of model

Figure 4: Images of Model

Results and Observations

The following images are the output displayed on the LCD screen of our pro-to type when we placed different types of wastes covering one item from each category



(c) Plastic Bottle - plastic waste. (d) Glass bottle - glass waste









(e) Shampoo bottle

(f) Dry Waste



(g) Banana Peel.

(h) Wet Waste

So, we can observe that given any metallic/even an aluminum foil, our prototype categorizes it as a "Metallic Waste". Also, given a wet object, something even which has a little moisture, our prototype categorizes it as "Wet Waste". Given any type of plastic waste that is transparent/translucent then our prototype categorizes it as "Light Transparent recyclable plastic waste". Given any glass bottle, then our prototype categorizes it as "Glass waste" and also given any dry object then it is categorized as "Dry Waste".

In case, if two waste objects are mixed together and thrown, it detects in such a way that it is less harmful for recycling. For example, if an aluminum foil containing food is thrown, it detects as "Metallic Waste" rather than "Wet waste" because while recycling, there's no harm if the food mixes with the metallic waste but it is harmful if the metal mixes with the food waste.

8. Relevance to Swachh Bharat Campaign

The Swachh Bharat Abhiyan, launched by the Indian government, is a nationwide cleanliness drive aimed at achieving a cleaner and more hygienic environment. This campaign focuses on various aspects of waste management, including waste segregation, collection, recycling, and disposal. Your project aligns perfectly with the goals of the Swachh Bharat campaign by addressing the crucial issue of waste segregation. One of the key aspects of the campaign is to promote proper waste segregation at the source, which means that individuals need to separate different types of waste before disposal. Your automated waste segregation prototype directly contributes to this objective by simplifying the process of waste categorization. By using sensors and technology to identify and classify different types of waste accurately, your project can significantly enhance the efficiency of waste segregation, thereby reducing contamination, facilitating recycling, and minimizing the impact of improper waste disposal on the environment.

9. Machine Learning and Image Processing for Classification

While the part-1 of the process relies on sensors to make a classification, to solve more complex problems where there is a mixture of waste, more advanced technologies such as Machine Learning (ML) and image processing can also play a significant role in waste classification. These techniques can offer greater flexibility and adaptability to handle complex and diverse waste items. Here's how these technologies could be integrated.ML algorithms can be trained to classify waste items based on various features. For instance, you could capture images of different waste items and label them accordingly. Then, using these labeled images, you can train a machine learning model to recognize patterns and features that distinguish between different waste categories. Once trained, the model can process images of waste items and categorize them

accurately. Image processing techniques can be applied to analyze visual characteristics of waste items. For example, texture, color, and shape analysis can help differentiate between materials like plastic, glass, and metal. Advanced image processing algorithms can also work with images from cameras placed inside waste bins to determine the nature of waste being discarded.

10. Future Work

We propose to use couple of things for this prototype to become a reality. A waste handler and rotator, after classification will be added to that particular bin. Secondly after careful review of algorithms and some successful metrics and results by trying different techniques with the physical model, we propose to use.

A. Color-based Segmentation: Different waste materials often have distinct colors. Color-based segmentation involves isolating objects in an image based on their color properties. You can define color ranges for each waste category (e.g., green for glass, blue for plastic) and use techniques like thresholding or clustering to separate waste items based on their dominant colors.

B. Texture Analysis: Waste materials may have different surface textures. Texture analysis involves extracting features related to the texture patterns present in the images. Techniques like Gabor filters or Local Binary Patterns (LBP) can help differentiate materials based on their texture characteristics.

C. Shape Analysis: Waste items often have unique shapes that can be used for classification. You can apply techniques like contour analysis or shape matching to identify and categorize waste based on their geometric shapes.

D. Object Detection and Recognition: Modern object detection algorithms, such as Faster R-CNN, YOLO (You Only Look Once), or SSD (Single Shot MultiBox Detector), can be trained to recognize and classify waste objects within images. These algorithms can identify multiple objects in an image and assign corresponding labels and bounding boxes.

E. Deep Learning and Convolutional Neural Networks (CNNs): CNNs are highly effective for image classification tasks. You can train a CNN model on a labeled dataset of waste images to learn and differentiate between different waste categories. Transfer learning can also be employed by fine-tuning pre-trained models on your specific waste dataset.

F. Feature Extraction: Extract relevant features from waste images, such as edges, corners, or

blobs, using techniques like Canny edge detection or Harris corner detection. These features can then be used to distinguish between different waste materials.

G. Contour Analysis: Identify contours (outline shapes) of waste items in images and analyze their geometric properties, such as area, perimeter, and compactness, to classify waste.

Conclusions: The development of an automated waste segregation system using AI and IoT technologies has the potential to revolutionize waste management, not only in India but around the world. This innovative approach simplifies waste categorization, enhances recycling efforts, and aligns with the objectives of the Swachh Bharat campaign.

The use of sensors, particularly the raindrop, light, inductive, and weight sensors, has demonstrated the ability to accurately classify waste into categories such as metallic waste, transparent recyclable plastic waste, glass waste, dry waste, and wet waste. This automated system offers several advantages, including improved waste segregation, reduced contamination, and a streamlined recycling process.

While the current prototype offers a significant step toward addressing waste segregation, there is scope for further improvement. Future work could explore the integration of advanced technologies such as machine learning and image processing to handle complex and mixed waste items more effectively. These technologies can enhance the system's adaptability and accuracy, making it more robust in different waste management scenarios.

In conclusion, the use of AI and IoT in waste segregation bins presents a promising solution to the challenges of efficient waste management and recycling. This technology aligns with global sustainability goals and offers the potential to create cleaner, more hygienic urban environments while conserving valuable resources.

REFERENCES

- Thakur, A., Jain, S., Kumar, P., & Gupta, S. (2015). Smart waste management system using Internet of Things (IoT). In 2015 International Conference on I-SMAC (IoT in Social, Mobile, Analytics, and Cloud) (I-SMAC) (pp. 734-739). IEEE.
- [2] Chen, Y., Han, J., Yang, S., & Wang, Y. (2015). The Urban Design and Application of Smart Waste Collection System. Procedia CIRP, 53, 83-87.

[3] Government of India. (2014). Swachh Bharat Abhiyan (Clean India Campaign). https://swachhbharat.mygov.in/



16